



CREATIVE BRAND STANDARDS

Color Version

Black & White Version









CMYK Color Version

Spot Color Version



SCHOOL DISTRICT







Updated: 1/29/19

Logo / Color Field


On Dark Colors and Upper Darby Gold



On Upper Darby Purple







Logo – Minimum Clear Space

Maintaining a clear, uncluttered space around the Upper Darby School District logo can maximize the visual impact of this key element. In order to ensure that the logo stands out, please abide by these guidelines.


The clear space is equal to the size of the "U" in the word "UPPER".

This rule applies to both other graphic elements as well as the edge of the paper

Unacceptable Uses



DO NOT change the colors of the logo




DO NOT skew, stretch or rotate the logo





DO NOT alter the lock-up of the logo elements



DO NOT alter the proportions of the logo

Acceptable Sizes

When creating collateral, use only the acceptable logos for that size. Utilizing the unacceptable logos will cause them to become unreadable.

